

Worksheet

Class: Pre-Primary

Subject: English

<u>Name:</u>

Date: _____

Learn the given story:-

The Monkey and the Cap seller

One day, a cap seller was going to the city. On his way, he saw a shady tree. He sat down to take rest, keeping his bag of caps on one side. Soon, he fell asleep. When he woke up he did not find his caps. He got an idea! He threw his own cap on the ground. Seeing this, all the monkeys threw their caps too. The cap seller hurriedly collected the caps and went away.

Moral: It helps to think wisely.



Worksheet

Class: Pre-Primary


Subject: EVS

Name:


Date:

Write the names (5 each):-

a) Water animals



b) Wild animals



c) Pet animals

- 1)_____
- 2)_____ 3)_____
- 4)_____ 5)_____



Worksheet

Class: Pre-Primary

Subject: Hindi

Name:

Date:



अमर सड़क पर रपट कर मत चल। अगर मगर मत कर। सड़क पर इधर उधर मत उछल। बहस मत कर। झगड़ मत। महल तक मत टहल। भगत नहर तक चल। नहर पर चल कर भजन कर। कमल नहर तक चल। उछल उछल कर मत चल। नहर पर कलश भर। कलश पकड़ कर मटक मटक कर मत चल। बहन सबक समझ। दस तक समझ।



Worksheet


Class: Pre-Primary

Subject: Hindi

Name:

Date:

Learn and recite given Hindi Rhyme:-





Worksheet

Class: Pre-Primary

Subject: Maths

Name:

Date:

Learn and write the given table:-

	V	1		
4	X	1	=	
4	X	2	=	
4	X	3	=	
4	X	4	=	
4	X	5	=	
4	X	6	=	
4	X	7	=	
4	X	8	=	
4	X	9	=	
4	X	10	=	



Worksheet

Class: Pre-Primary

Subject: Maths

Name:

Date:

Learn and write the given table:-

5	X	1	=	
5	X	2	=	
5	X	3	=	
5	X	4	=	
5	X	5	=	
5	X	6	=	
5	X	7		
5	X	8	=	
5	X	9	=	
5	X	10	=	