

# **Holiday Homework: Class-IV**

# Important Instructions:

- The holiday homework will be assessed as internal assessment.
- All the home assignments provided through WhatsApp must be completed.




Children are reservoirs of potential which needs to be tapped and channelized in diverse ways. We at BBPS Anuppur feel that it is very important to fire their imagination and foster an outlook that helps them explore, discover and rediscover. Children should be encouraged to develop intellectually and physically. Summer Vacation is the best and fruitful time for learning and for nurturing creativity. It is the time when you can connect with your child in many ways. The Holiday Homework designed would not only enhance achievements of your children but also help to enhance family relationships. It would teach your child to work independently and would improve their basic academic skills, such as reading, writing, and spellings and would help them develop personal skills and time management.


## **ENGLISH**

- 1) Design a poster on any one of the following:
- "Books- Our Best Friends, "Save Tree Save Environment", "Health and Hygiene", "Online class rules"
- 2) Write a poem describing yourself Or Write any self-composed poem on any topic.
- 3) Talk to your friends, neighbours or relatives over the phone and develop a list of indoor games they are playing this summer vacation. And draw a picture of your favourite game and write few lines on it.
- 4) Explore any 30 words (use dictionary) and write the words and their meaning in your notebook.
- 5) Learn full poem of 'The Champa Flower'.

https://tagoreweb.in/Render/ShowContent.aspx?ct=Verses&bi=72EE92F5-BE50-40C7-0E6E-0F7410664DA3&ti=72EE92F5-BE50-4A07-EE6E-0F7410664DA3

6) Make a project on Antonyms Or Synonyms (minimum 8 words). Refer to the given pictures





#### **HINDI**

प्रश्न १. कपालभाती, अनुलोमविलोम एवं भ्रामरी प्राणायाम का रोज अभ्यास कीजिए। इस प्राणायाम को करने की विधि, फायदे तथा सावधानी लिखिये।

प्रश्न २. अपने पसंदीदा कार्टून का चित्र बनाइये।

प्रश्न ३. घर में उपलब्ध अनुपयोगी वस्तुओं से दीवाल में लटकाने वाली सजावटी सामान का निर्माण कीजिये।

प्रश्न ४. दिए गए लिंक की सहायता से पाठ ६ 'दो बैलों की कथा' की कहानी को ध्यानपूर्वक देखें व समझें तथा कहानी का सार व शीर्षक लिखें।

https://youtu.be/qh4sDCuHNH0

प्रश्न ५. दिए गए लिंक की सहायता से 'र' के विभिन्न रूपों को समझें तथा प्रत्येक के १०-१० उदाहरण लिखें।

https://youtu.be/rXHssbETdGM https://youtu.be/LnlBdO1A4Qw https://youtu.be/mgHSiJwFkpw

#### **MATHS**

Forest provide us with essential items like food, shelter and medicines. However humans have exploited forests in a thoughtless manner and cutting them rapidly. Make a scrapbook, cover and decorate it creatively. Do the following activities in the scrapbook.

- 1) Find out the names of any 8 species of animals or plants that are endangered because of deforestation. Paste their pictures. Find out their approximate number. Represent the data using pictures or graphs.
- 2) Find out the area extent of the forest cover in India in different decades (in square km). you may use the website for collecting the information. Your data can be written in the following manner.

Year	Areal extent of the forest cover in square km	
1965	8,69,012	
1975	6,53,220	
1985	6,38,460	
1995		
2005		

- 3) Write the number name of all the six digit number you get in the data.
- 4) Express the numbers obtained in expanded form.
- 5) Ararange all the six digit numbers in the Idian Place Value Chart.
- 6) Arrnage the numbers in ascending and descending order.
- 7) Suggest two ways of increasing the number of forest on Planet Earth.
- 8) Can you estimate the area of forest cover that will be left in India in 2050.

#### **SCIENCE**

## (Complete any 6)

- 1. Draw a colourful diagram of the digestive system of Human.
- 2. Make a diagrammatic chart of all the nutrients of food.
- 3. Prepare a chart on types of microbes with examples.(Draw diagram)
- 4. Draw structure of teeth.(Both permanent and temporary)
- 5. Make a poster or collage describing about 10-15 steps/techniques which can be followed to maintain proper hygiene and sanitation. It can include diagrams, pie charts or imaginative cartoon characters too.
- 6. Prepare a homemade sanitizer using natural herbs (eg. aloe vera, neem, tulsi etc.) \*no chemicals such as alcohol are to be us
- 7. Study the following animals and write down how they move, what food they eat and how they reproduce. a) Parrot b) cow c) fish
- 8. The young ones of some animals have different names. Match the animals to their young ones. a) Kangaroo 1) cub b) Goat 2) foal c) Horse 3) joey d) Cockroach 4) nymph
- 9. Collect pictures of birds with different kinds of beaks and paste them in your scrapbook. Write down their names and the food they eat.
- 10. Which soil is used to make toys? Why?

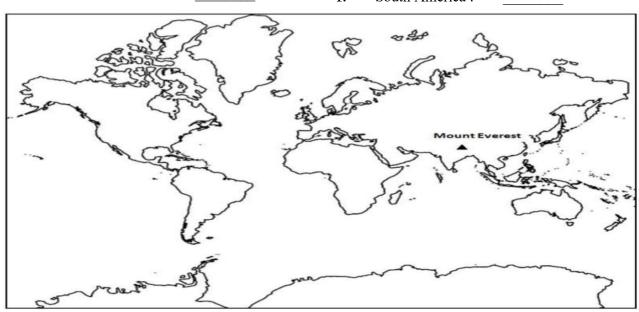
# **SOCIAL SCIENCE**

1) Prepare a political map of India showing Indian states. Learn and write state and its capital in your notebook.

## https://youtu.be/HNMR3Lrs42o

- 2) Write the news headlines of any five days.(both national and international)
- 3) Learn a paragraph (80-100 words) on The Himalayas or Karakoram Mountains.
- 4) Select eight friends and allot them the names of eight planets and give the reason for the same. For example Tony is like Jupiter because he is big. Diagrammatically represent it.
- 5) Mount Everest is the highest mountain of the world. It's height is 8,848m. It is located in Asia on the border between Nepal and China. Find out the highest peaks of all the continents and mark their approximate location in the given map of the world.

a.	Africa:	d.	Australia :
b.	Europe :	e.	Antarctica:
c.	North America:	f.	South America:



## **MUSIC**

- ➤ Learn these Notations/Alankar daily 3 to 5 times
  - Sa, Re, Ga, Ma, Pa, Dha, Ni, Sa Sa, Ni, Dha, Pa, Ma, Ga, Re, Sa
  - SaSa, ReRe, GaGa, MaMa, PaPa, DhaDha, NiNi, SaSa SaSa, NiNi, DhaDha, PaPa, MaMa, GaGa, ReRe, SaSa
  - SaReGa, ReGaMa, GaMaPa, MaPaDha, PaDhaNi, DhaNiSa SaNiDha, NiDhaPa, DhaPaMa, PaMaGa, MaGaRe, GaReSa
- **Learn Prayer from you tube video:** 
  - Hum Honge Kamyab.....
  - We Shall Over come.....
  - National Anthem.....
  - Listen this link from You tube & practice again & again Basic singing lesson 4 from Swar Swami

https://youtu.be/Vu9aLjMMGB

# **COMPUTER**

- 1. Write five Netiquettes while using Online Classes.
- 2. Explore the Google Apps and list out three popular Educational Apps for online teaching.
- 3. Write Do's and Don'ts of Chatting Apps?
- 4. Write the five advantages of Online Teaching?

Note: - Upload the PDF of all answers in given prescribed link.

## **ART & CRAFT**

ART- Draw any two simple composition of your choice & colour them.

For example –Land scape, nature scene, picnic scene, my birthday party etc.

Draw any five cartoon characters of your choice & colour them.

Medium for colouring –crayon colour, poster colour, water colour etc.

CRAFT- Make any two craft by using waste plastic bottles or milk powder box or any other waste materials.